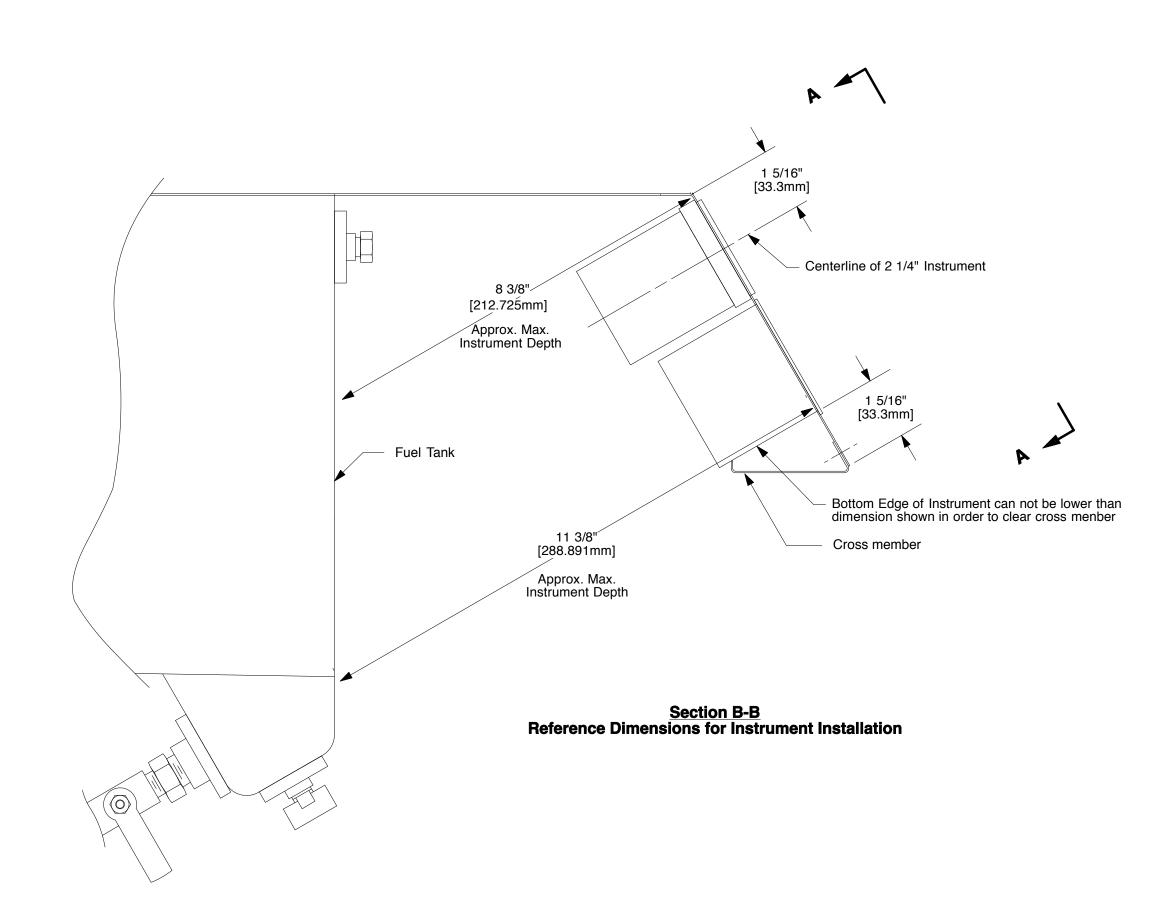
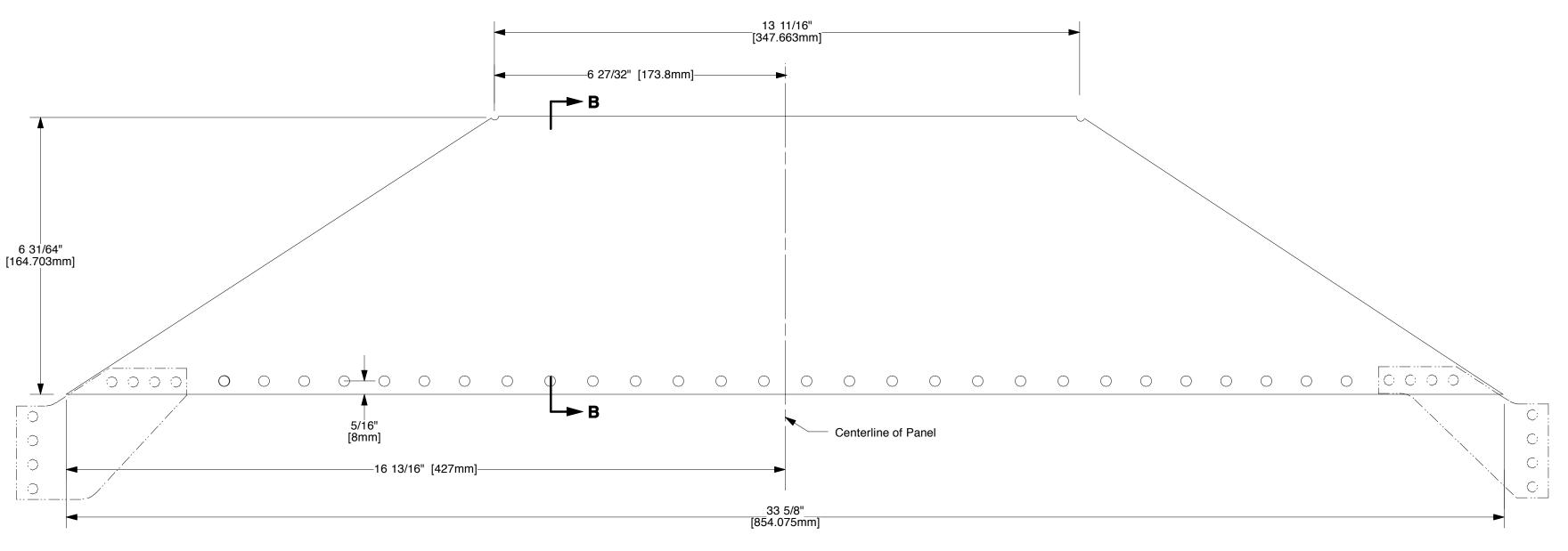
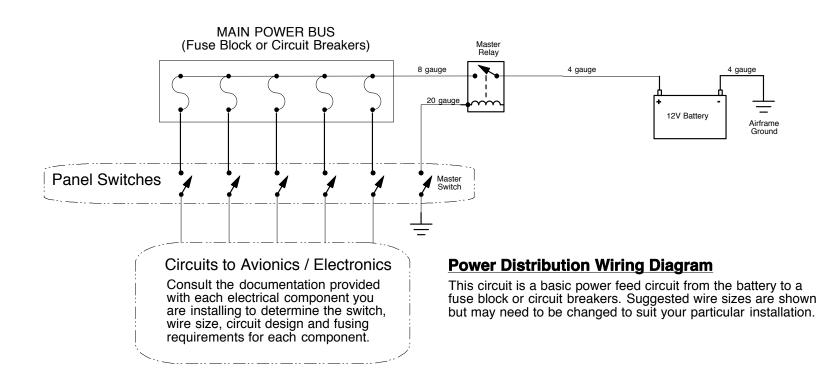
The information disclosed herein is the property of the originator who reserves all patent, design, proprietary, manufacturing, use and sales rights thereto, except for the rights expressly granted to others. This document shall not be reproduced nor shall the information contained within be used by or disclosed to others except as expressly authorized by the originator. Change Discription Revised schematic to eliminate wiring for specific equipment due to wide range of options. Added panel size and depth details to aide in panel planning. Revised 04/11/11





<u>View A-A</u> Instrument Panel Flat Pattern Use this pattern together with Section B-B to plan your instrument layout.

Scale: 1/2



Electrical System Design Recommendations:

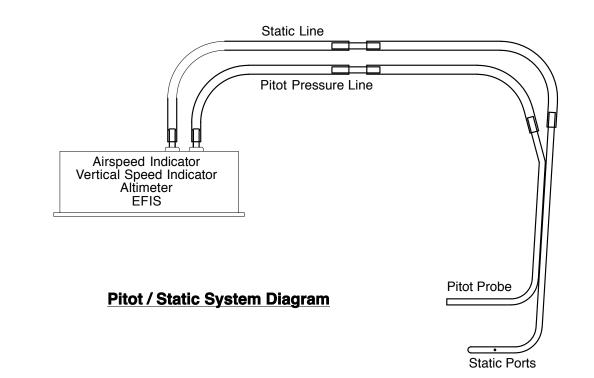
Because of the custom nature of Amateur built aircraft, it is beyond the scope of Sonex Aircraft, LLC to provide an all-encompassing electrical schematic.

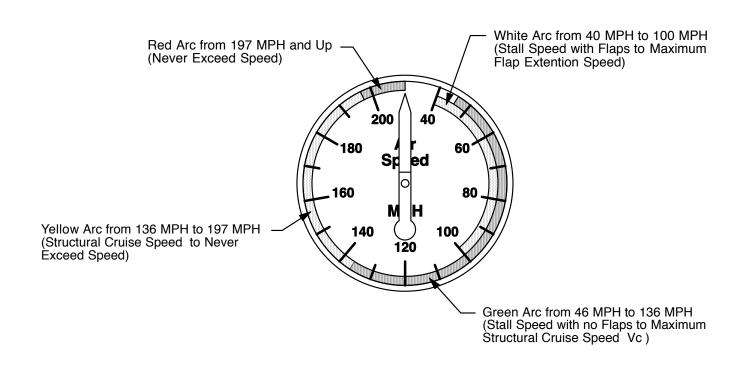
- 1. Recommended wire type is MIL-W-22759/16
- 2. All wire sizes to be properly sized for load and wire length. 3. Avionics must be installed per manufacturer's recommendations. This includes circuit design,
- overload protection, wire size, switching, etc.
- Electrical accesories (lights, power outlets, etc.) must be installed per manufacturer's recommendations. This includes circuit design, overload protection, wire size, switching, etc.
 In the absence of specifc guidance, consult Advisory Circular AC 43.13.

Engine Related Wiring

AeroVee engines must be wired per the schematics (starter, ignition, and charging circuits) detailed in the AeroVee Assembly and Installation manual.

Jabiru engines must be wired per the schematics (starter, ignition, and charging circuits) detailed in the Jabiru-provided manuals.





<u>Airspeed Indicator Markings</u> (Shown on Mechanical ASI)

-01	1	Panel Dimensions & Electrical System	SNX-B04
Dash	Quantity	Part	Next
Number	Required	Title	Assembly

sonex

Panel Dimensions & Electrical System

Drawing Number Drawing Scale WIX-E01 None

Item or Description	Load (amps)	Fuse Siz
Total:		

Note: Consult proper regulatory agency (FAA, CAA, PFA, etc.) for minimum equipment requirements to

Note: Sonex Aircraft, LLC provides a Flight Manual in which you can record your aircraft's equipment list.

Master Electrical & Avionics Equipment and Load List